DIGIAMPS.COM



D400A PWM Amplifier



D400A specs

Rated power 4 ohms	400W
Power supply max.	2 x 35V DC
Aux. supply	16V DC
Freq. Range (+0, -1dB)	20 – 20.000 Hz
THD + N	0.02% typ.
Dynamic Range	110 dB typ.
Max. output current	20A
Min. load impedance	4 ohms
Damping Factor	400 typ.
Input voltage	1V - 10 k - balanced
Operation	Full bridge amplifier
DC-servo	yes
Peak limiter	yes
Dimensions	112 x 76 x 25mm
Heatsink	Not required
Available as sample	yes
Available as OEM design	yes

D400A is a PWM /Class-D amplifier designed to give very high performance in audio quality and to deal with all aspects of amplifier use and applications including amplifier + power supply combination, multichannel use , active crossover use, etc.

Power output is 400 W into 4 ohms, overcurrent protection is likely to operate with continuous high power levels into 2 ohms.

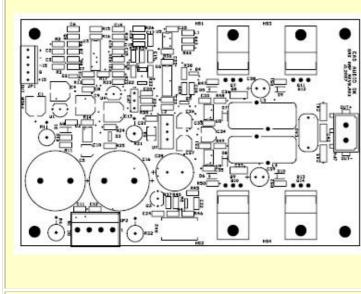
D400A is a full bandwidth module (20 kHz power bw) and can be used for a broad range of applications from HIFI, Home Cinema to Pro Audio, Active Speakers, Installation... Sound quality is very good indeed and THD + N is 0.02% or better.

The D400A can be powered from a linear supply or from a switch-mode supply .

D400A has these connections:

- * Balanced input header (3-pin molex)
- * +/- 15V supply for preamp, crossover etc.
- * Power input (4-pin connector) 2 x 35VDC + 15VDC
- * Speaker output

©2008 - all rights reserved - digiamps.com (a division of CAD Audio dk)



Connectors.

Power Input – JP3		
1	+35V	
2	GND	
3	-35V	
4	+16V_flt	

Speaker Output – JP5
1 - + out
2out

Vol contr. – JP1		
1	GND	
2	From vol	
3	To vol	

Input /meter-JP2		
1	+15V	
2	GND	
3	-15V	
4	- IN	
5	+IN	

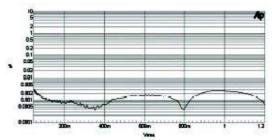
+40 +35 +30 +25 +20

+15

+10 +5 +0

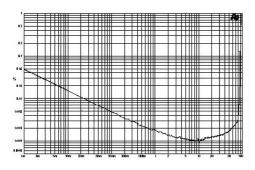


Frequency response – 8 ohms

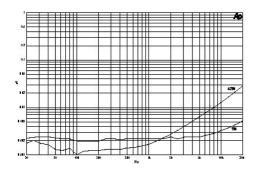


CCIF & IMD distortion – 14 kHz and 15 kHz

Performance Graphs.



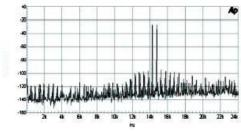
THD vs. Power Output



THD vs. Power Output and frequency



Noise Floor



CCIF & IMD distortion - 0 db= 400W